

# The Real Brokerage Inc. (formerly ADL Ventures Inc.)

# **Interim Condensed Consolidated Financial Statements**

**September 30, 2021** 

(Unaudited)

# The Real Brokerage Inc. (formerly ADL Ventures Inc.)



# **Table of Contents**

Unaudited Interim Condensed Consolidated Statements of Financial Position	3
Unaudited Interim Condensed Consolidated Statements of Loss and Comprehensive Loss	4
Unaudited Interim Condensed Consolidated Statements of Changes in Equity	5
Unaudited Interim Condensed Consolidated Statements of Cash Flows	6
Notes to the Unaudited Interim Condensed Consolidated Financial Statements	7-23



Unaudited Interim Condensed Consolidated Statements of Financial Position (In thousands of U.S. dollars)

		September 30,	December 31,
	Note	2021	2020
Assets			
Cash	13	36,077	21,226
Restricted cash		47	47
Investment securities available for sale at fair value	14	8,893	-
Trade receivables	12	275	117
Other receivables		23	221
Prepaid expenses and deposits		560	89
Current assets		45,875	21,700
Intangible assets	15	1,107	-
Property and equipment	15	71	14
Right-of-use assets	15	130	193
Non-current assets		1,308	207
Total assets		47,183	21,907
Liabilities			
Accounts payable and accrued liabilities		5,955	815
Other payables		1,048	64
Lease liabilities	18	82	85
Current liabilities		7,085	964
Lease liabilities	18	71	130
Accrued Stock-based Compensation		1,084	15
Warrants outstanding		310	-
Non-current liabilities		1,465	145
Total liabilities		8,550	1,109
Equity (Deficit)			
Share premium	16	59,236	21,668
Stock-based compensation reserve		5,680	2,760
Deficit		(26,283)	(18,448)
Equity (Deficit) attributable to owners of the company		38,633	5,980
Non-controlling interests	16	_	14,818
Total liabilities and equity		47,183	21,907

Approved by the Board of Directors on Nov	ember 15, 2021.
Tamir Poleg	Guy Gamzu
CEO	Director



(formerly ADL Ventures Inc.)

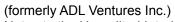
Unaudited Interim Condensed Consolidated Statements of Loss and Comprehensive Loss (In thousands of U.S. dollars)

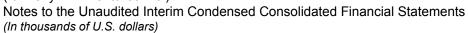
	Three months ended September 30,		Nine months ended Se	otember 30,	
	Note	2021	2020	2021	2020
Revenue	8	38,798	3,939	71,202	9,469
Cost of sales	9	35,477	3, 198	64,216	8,063
Gross profit		3,321	741	6,986	1,406
General & Administrative expenses	9	2,170	988	10,051	2,254
Marketing expenses	9	1,675	88	3,060	449
Research and development expenses	9	497	75	1,399	147
Other income		-	-	-	(1)
Operating loss		(1,021)	(410)	(7,524)	(1,443)
Listing expenses		-	-	-	803
Finance costs		43	12	311	29
Loss before tax		(1,064)	(422)	(7,835)	(2,275)
Income taxes		-	_	-	-
Net Loss		(1,064)	(422)	(7,835)	(2,275)
Other comprehensive income, net of tax		-	-	-	
Total loss and comprehensive loss		(1,064)	(422)	(7,835)	(2,275)
Earnings per share					
Basic and diluted loss per share	10	(0.006)	(0.013)	(0.05)	(0.026)

(formerly ADL Ventures Inc.)
Interim Condensed Consolidated Statements of Changes in Equity (In thousands of U.S. dollars)



		Share	Stock-based compensation	N	on- controlling	Total
	Note	premium	reserve	Deficit	interests	equity (deficit)
Balance, at January 1, 2020		1,265	1,622	(14,827)	-	(11,940)
Total loss and comprehensive loss		-	-	(3,621)	-	(3,621)
Shares issued to former ADL shareholders	5	271	-	-	-	271
Increase in ADL shares and options	5 (i)	459	-	-	-	459
Shares issued via private placement	5 (ii)	1,588	-	-	-	1,588
Conversion of series A preferred shares	5 (iv)	11,750	_	-	-	11,750
Conversion of convertible debt	5 (v)	250	-	-	-	250
Exercise of stock options	5 (vi)	2	_	-	-	2
Shares issued via private placement	16	500	-	-	-	500
Shares issued via Pipe transaction	6	-	-	-	14,818	14,818
Warrants issued via Pipe transaction	6	5,583	-	-	-	5,583
Equity-settled share-based payment		-	1,138	-	-	1,138
Balance, at December 31, 2020		21,668	2,760	(18,448)	14,818	20,798
Balance, at January 1, 2021		21,668	2,760	(18,448)	14,818	20,798
Total loss and comprehensive loss			•	(7,835)	-	(7,835)
Exercise of Warrants		26,475	-	-	-	26,475
Acquisitions of Common Shares for Restricted Share	Unit (RSU) plan	(3,772)	-	-	-	(3,772)
Conversion of preferred shares into common shares		14,818		-	(14,818)	
Exercise of stock options		47		-		47
Equity-settled share-based payment			2,920	-	-	2,920
Balance, at September 30, 2021		59,236	5,680	(26,283)	-	38,633







	Three months ended September 30		Nine montl Septemi	
	2021	2020	2021	2020
Cash flows from operating activities				
Loss for the period	(1,064)	(422)	(7,835)	(2,275)
Adjustments for.				
– Depreciation	42	17	129	66
- Equity-settled share-based payment transactions	(1,696)	139	2,920	336
- Listing expenses	(36)	_	(3)	459
- Unrealized Gain and Loss on Short Term Investments	` <u>-</u>	_	-	-
- Finance costs (income), net	43	32	311	28
	(2,711)	(234)	(4,478)	(1,386)
Changes in:				
-Restricted cash	-	-	-	-
- Trade receivables	(66)	(88)	(158)	(114)
- Other receivables		` 9 <sup>′</sup>	198	(12)
- Prepaid expenses and deposits	(385)	(27)	(471)	(27)
- Accounts payable and accrued liabilities	2,711	105	5,140	705
- Stock Compensation Payable (RSU)	757	-	1,069	-
- Other payables	728	20	984	18
Net cash provided by (used in) operating activities	1,034	(215)	2,284	(818)
Cash flows from investing activity				
Investments in securities	-	-	(8,890)	-
Change in restricted cash	-	-	-	-
Purchase of property and equipment	(22)	(7)	(65)	(7)
Acquisition of subsidiaries consolidated for the first time (a)*	-	-	(1,100)	-
Net cash provided by (used in) investing activity	(22)	(7)	(10,055)	(7)
Cash flows from financing activities				
Proceeds from private placement	-	443	-	2,031
Additional proceeds from Qualifying Transaction	-	-	-	321
Proceeds from exercise of Warrants	-	-	26,475	-
Proceeds from issuance of convertible debt	-	-	-	250
Proceeds from loans and borrowings	-	-	-	172
Purchases of Common Shares for Restricted Share Unit (RSU) Plan	(2,853)	-	(3,772)	-
Proceeds from exercise of stock options	37	-	47	-
Payment of lease liabilities	(21)	(31)	(62)	(64)
Net cash provided by financing activities	(2,837)	412	22,688	2,710
Net change in cash and cash equivalents	(1,825)	190	14,917	1,885
Cash, beginning of period	37,951	1,748	21,226	53
Fluctuations in foreign currency	(57)	(2)	(66)	(2)
Cash, end of period	36,069	1,936	36,077	1,936

## (a) ACQUISITION OF SUBSIDIARIES CONSOLIDATED FOR THE FIRST TIME, SEE ALSO NOTE 7

Assets and liabilities of the subsidiaries:	Nine months Septembe	
	2021	2020
Intagible assets	1,100	_
Cash used in the acquisition of a subsidiary consolidated for the first time	1,100	_

<sup>\*</sup>Reclassified

**Le91** 

(formerly ADL Ventures Inc.) Notes to the Unaudited Interim Condensed Consolidated Financial Statements (In thousands of U.S. dollars)

#### 1. General information

The Real Brokerage Inc. (formerly ADL Ventures Inc.) ("Real" or the "Company") is a technology-powered real estate brokerage firm, licensed in over 36 states in the US and 1 province in Canada with over 2,975 agents. Real offers agents a mobile focused tech-platform to run their business, as well as attractive business terms and wealth building opportunities.

The consolidated operations of Real include the wholly-owned subsidiaries of Real Technology Broker Ltd., Real Pipe LLC incorporated on November 5, 2020 under the laws of the state of Delaware, Real Broker MA, LLC incorporated on July 11, 2018 under the laws of the state of Delaware, Real Broker CT, LLC incorporated on July 11, 2018 under the laws of the state of Delaware, Real Broker, LLC (formerly Realtyka, LLC) incorporated on October 17, 2014 under the laws of the state of Texas, Real Brokerage Technologies Inc. (formerly Realtyka Tech Ltd.) incorporated on June 29, 2014 in Israel, and Real Broker AB LTD incorporated on February 23, 2021 in Canada.

On June 5, 2020, the Company completed the "Qualifying Transaction" under *Policy 2.4 – Capital Pool* Companies of the TSX Venture Exchange (TSX-V) (see Note 5). Real's common shares are listed on the TSX-V under the symbol REAX.

On May 17, 2021 the Company announced that the TSX-V has accepted its filing for notice in respect of a normal course issuer bid (NCIB) to be transacted through the facilities of the TSX-V, the Nasdaq and alternative trading systems in accordance with the requirements of the TSX-V. Pursuant to the NCIB, Real may purchase up to 7,170,190 of its common shares (Shares) during the period of May 20,2021 to May 20, 2022. The purpose of the purchase of common shares under the NCIB is to enable the Company to acquire shares to satisfy the RSU Plan. (see Note 11(D)) for more information.

On May 26. 2021 the Company announced it will be consolidating all of its issued and outstanding common shares (Common Shares) on the basis of one (1) post-consolidation Common Share for each four (4) pre-consolidation Common Shares (the "Share Consolidation").

On June 15, 2021 Real's common shares began trading on the Nasdaq Capital Market (Nasdaq) under the symbol "REAX". Trading of the Common Shares will continue on the TSX-V under the same symbol, 'REAX". The purpose of the Nasdaq listing is to enhance shareholder value through improved visibility and increased trading liquidity.

On July 12, 2021 the Company announced it will be splitting all of its issued and outstanding common shares (Common Shares) on the basis of four (4) post-split Common Shares for each one (1) pre-split Common Share (the "Share Split").

On August 16,2021, the Company announced it has launched in Alberta, Canada as "Real Broker AB", this marking the launch of it's first international operations.

## 2. Basis of preparation

#### A. Statement of compliance

The unaudited interim condensed consolidated financial statements have been prepared in accordance with IAS 34, Interim Financial Reporting as issued by the International Accounting Standards Board (IASB). The interim condensed consolidated financial statements do not include all the information and disclosures required in the annual consolidated financial statements and should be read in conjunction with the Company's annual audited consolidated financial



(formerly ADL Ventures Inc.) Notes to the Unaudited Interim Condensed Consolidated Financial Statements (In thousands of U.S. dollars)

statements for the year ended December 31, 2020. These unaudited interim condensed consolidated financial statements were authorized for issuance by the Board of Directors on November 15, 2021.

## 2. Basis of preparation (cont'd)

#### B. Functional and presentation currency

These unaudited interim condensed consolidated financial statements are presented in U.S. dollars. All amounts have been rounded to the nearest thousands of dollars, unless otherwise noted.

## C. Significant judgments, estimates and assumptions

The preparation of Real's unaudited interim condensed consolidated financial statements require management to make judgments, estimates and assumptions that effect the amounts reported. In the process of applying Real's accounting policies, management was required to apply judgment in certain areas. Estimates and assumptions made by management are based on events and circumstances that existed at the unaudited interim condensed consolidated balance sheet date. Accordingly, actual results may differ from these estimates.

The significant judgments, estimates and assumptions in the preparation of the unaudited interim condensed consolidated financial statements are consistent with those followed in the preparation of the Company's annual consolidated financial statements for the years ended December 31, 2020 and 2019.

#### D. Basis for segmentation

In measuring its performance, the Company does not distinguish or group its operations on a geographical or on any other basis, and accordingly has a single reportable operating segment. Management has applied judgment by aggregating its operating segments into one single reportable segment for disclosure purposes. Such judgment considers the nature of the operations, and an expectation of operating segments within a reportable segment, which have similar long-term economic characteristics.

The Company's Chief Executive Officer is the chief operating decision maker, and regularly reviews operations and performance on an aggregated basis. The Company does not have any significant customers or any significant groups of customers.

#### 3. Basis of consolidation

#### Subsidiaries

Subsidiaries are entities controlled by the Company. The Company 'controls' an entity when it is exposed to, or has the rights to, variable returns from its involvement with the entity and has the ability to affect those returns through its power over the entity. The financial statements of subsidiaries are included in the interim condensed consolidated financial statements from the date on which control commences until the date on which control ceases.

### ii. Transactions eliminated on consolidation



(formerly ADL Ventures Inc.)
Notes to the Unaudited Interim Condensed Consolidated Financial Statements (In thousands of U.S. dollars)

Intercompany balances and transactions, and any unrealized income and expenses arising from intercompany transactions, are eliminated. Unrealized losses are eliminated in the same way unrealized gains, but only to the extent there is no evidence of impairment.

## 4. Significant accounting policies

The accounting policies adopted in the preparation of the interim condensed consolidated financial statements are consistent with those followed in the preparation of the annual consolidated financial statements for the year ended December 31, 2020.

## A. Changes in accounting policies

The Company monitors the potential changes proposed by the IASB and analyzes the effect that changes in the standards may have on its operations.

Standards issued but not yet effective up to the date of issuance of these consolidated financial statements are described below. This description is of the standards and interpretations issued that the Company reasonably expects to be applicable at a future date. The Company intends to adopt these standards when they become effective.

In January 2020 the IASB issued amendments to IAS 1 — Presentation of Financial Statements: Classification of Liabilities as Current or Non-Current to clarify how to classify debt and other liabilities as current or non-current, and in particular how to classify liabilities with an uncertain settlement rate and liabilities that may be settled by converting to equity. These amendments are effective on or after January 1, 2023. The Company does not expect any material impact from the adoption of these amendments.

In May 2020 the IASB issued Annual Improvements to IFRSs 2018 - 2020 Cycle. The improvements have amended four standards with effective date January 1, 2022: i) IFRS 1 — First-time Adoption of International Financial Reporting Standards in relation to allowing a subsidiary to measure cumulative translation differences using amounts reported by its parent, ii) IFRS 9 — Financial Instruments in relation to which fees an entity includes when applying the '10 percent' test for derecognition of financial liabilities, iii) IAS 41 — Agriculture in relation to the exclusion of taxation cash flows when measuring the fair value of a biological asset, and iv) IFRS 16 — Leases in relation to an illustrative example of reimbursement for leasehold improvements. The Company does not expect any material impact from the adoption of these amendments.

In August 2020 the IASB issued a package of amendments to IFRS 9 – Financial Instruments, IAS 39 – Financial Instruments: Recognition and Measurement, IFRS 7 – Financial Instruments: Disclosures, IFRS 4 – Insurance Contracts and IFRS 16 – Leases in response to the ongoing reform of inter-bank offered rates (IBOR) and other interest rate benchmarks. The amendments are aimed at helping companies to provide investors with useful information about the effects of the reform on those companies' financial statements. These amendments complement amendments issued in 2019 and focus on the effects on financial statements when a company replaces the old interest rate benchmark with an alternative benchmark rate as a result of the reform. The new amendments relate to:

•changes to contractual cash flows – a company will not be required to derecognize or adjust the carrying amount of financial instruments for changes required by the interest rate benchmark reform, but will instead update the effective interest rate to reflect the change to the alternative benchmark rate;



(formerly ADL Ventures Inc.) Notes to the Unaudited Interim Condensed Consolidated Financial Statements (In thousands of U.S. dollars)

•hedge accounting – a company will not have to discontinue its hedge accounting solely because it makes changes required by the interest rate benchmark reform if the hedge meets other hedge accounting criteria; and •disclosures – a company will be required to disclose information about new risks that arise from the interest rate benchmark reform and how the company manages the transition to alternative benchmark rates.

These amendments are effective on or after January 1, 2021, with early adoption permitted.

In February 2021 the IASB issued amendments to IAS 1 — Presentation of Financial Statements and IFRS Practice Statement 2: Disclosure of Accounting policies which require companies to disclose their material accounting policy

- 4. Significant accounting policies (cont'd)
- A. Changes in accounting policies (cont'd)

information rather than their significant accounting policies and provide guidance on how to apply the concept of materiality to accounting policy disclosures. These amendments are effective on or after January 1, 2023. The Company does not expect any material impact from the adoption of these amendments.

In February 2021 the IASB issued amendments to IAS 8 — Accounting Policies, Changes in Accounting Estimates and Errors: Definition of Accounting Estimates which clarify how companies should distinguish changes in accounting policies from changes in accounting estimates. These amendments are effective on or after January 1, 2023. The Company does not expect any material impact from the adoption of these amendments.

#### **Business Combinations**

Business combinations are accounted for under the purchase method. The acquiree's identifiable assets, liabilities and contingent liabilities that meet the conditions for recognition under IFRS 3 'Business Combinations', are recognized at their fair value at the acquisition date, except certain assets and liabilities required to be measured as per the applicable standards.

Excess of fair value of purchase consideration and the acquisition date non-controlling interest over the acquisition date fair value of identifiable assets acquired and liabilities assumed is recognized as goodwill. Goodwill arising on acquisitions is reviewed for impairment annually. Where the fair values of the identifiable assets and liabilities exceed the cost of acquisition, the Group re-assesses whether it has correctly identified all of the assets acquired and all of the liabilities assumed and reviews the procedures used to measure the amounts to be recognized at the acquisition date. If the reassessment still results in an excess of the fair value of net assets acquired over the aggregate consideration transferred, then the surplus is credited to the consolidated statements of profit or loss in the period of acquisition.

Where it is not possible to complete the determination of fair values by the date on which the first post-acquisition financial statements are approved, a provisional assessment of fair value is made and any adjustments required to those provisional fair values are finalized within 12 months of the acquisition date.

Those provisional amounts are adjusted through goodwill during the measurement period, or additional assets or liabilities are recognized to reflect new information obtained about facts and circumstances that existed at the acquisition date that,



(formerly ADL Ventures Inc.) Notes to the Unaudited Interim Condensed Consolidated Financial Statements (In thousands of U.S. dollars)

if known, would have affected the amounts recognized at that date. These adjustments are called as measurement period adjustments. The measurement period does not exceed twelve months from the acquisition date.

Any non-controlling interest in an acquiree is measured at fair value or at the non-controlling interest's proportionate share of the acquiree's net identifiable assets. This accounting choice is made on a transaction-by-transaction basis.

Acquisition expenses are charged to consolidated statements of profit or loss.

If the Group acquires a group of assets in a company that does not constitute a business in accordance with IFRS 3, the cost of the acquired group of assets is allocated to the individual identifiable assets acquired based on their relative fair value.

## 5. Qualifying transaction

#### A. ADL Ventures Inc.

On June 5, 2020, Real completed its transaction with ADL Ventures Inc. (ADL), a capital pool company, incorporated under the Business Corporations Act (British Columbia), which constitutes the Company's "Qualifying Transaction" under Policy 2.4 – Capital Pool Companies of the TSX-V.

On March 5, 2020, Real and ADL entered into a securities exchange agreement (Securities Exchange Agreement) pursuant to which ADL would acquire all the issued and outstanding securities of Real as part of the Qualifying Transaction.

The Securities Exchange Agreement provided for the acquisition of all the issued and outstanding common shares, warrants and options of Real by the Company in exchange for common shares and options of ADL. As a result of the Qualifying Transaction, ADL became the sole beneficial owner of all the outstanding securities of Real.

	<b>A</b> 1 -4-	Number of	Number of	Malaa
	Note	options	shares	Value
ADL shares and options issued and outstanding		1,200	9,100	271
Effect of transaction with ADL:				
Increase in value of ADL shares and options issued				
to shareholders of ADL	i	-	-	459
Shares issued pursuant to private placement	ii	-	20,758	1,588
Shares and options issued to shareholders of Real	iii	5,671	42,144	14,818
Conversion of Real series A preferred shares	iv	-	68,460	11,750
Conversion of Real convertible debt	V	-	3,295	250
ADL options exercised	<b>vi</b>	-	675	2
Effect of transaction on share capital		6,871	144,432	29,138

#### B. Transactions

i. Increase in value of ADL shares and options issued to shareholders of ADL

Accounting for the transaction under IFRS 2, Share-based payment arrangements, the fair value of the existing shares and options of ADL are increased by \$459.



(formerly ADL Ventures Inc.) Notes to the Unaudited Interim Condensed Consolidated Financial Statements (In thousands of U.S. dollars)

## ii. Shares issued pursuant to private placement

Concurrent with the Qualifying Transaction, Real raised \$1,588 by way of a private placement of subscription receipts (the "Private Placement"). Each subscription receipt was exercisable into one common share, automatically, and upon completion of the Qualifying Transaction.

The common shares issued pursuant to the Private Placement are subject to a six-month regulatory hold period from the date of closing the Private placement, comprised of a four-month regulatory hold plus a two-month hold period based on contractual lock-up commitments of the subscribers.

iii. Shares and options issued to shareholders of Real

Real had 40,179 ordinary stock and 5,672 options, exchanged for ADL common stock on a basis of 1 to 1.0083.

## 5. Qualifying transaction (cont'd)

#### B. Transactions (cont'd)

#### iv. Conversion of Real series A preferred shares

Immediately prior to the Qualifying Transaction, Real series A preferred shares were converted on a one-for-one basis into Real ordinary stock and exchanged for ADL common stock on a basis of 1 to 1.0083.

#### v. Conversion of convertible debt

On February 17, 2020 and March 31, 2020, Real raised an aggregate of \$250 by way of convertible loan, with the principal amounts converted immediately prior to the closing of the transaction at a price per share of \$0.07587 which was in turn exchanged into common shares on a basis of 1 to 1.0083.

#### vi. ADL options exercised

Subsequent to the transaction, 675 of the ADL options were exercised into common shares.

#### 6. Pipe Transaction

On December 2, 2020, the Company completed an equity investment by private equity funds indirectly controlled by Insight Holdings Group, LLC (Insight Partners) for gross proceeds of USD \$20 million (approximately CAD \$26.28 million)

Insight Partners were issued 17,286,842 preferred units (the "Preferred Units") of a newly and wholly owned subsidiary of the Company, Real PIPE, LLC formed under the laws of the State of Delaware, that are exchangeable into the same number of common shares of the Company (Common Shares) and 17,286,842 share purchase warrants of the Company that are exercisable for Common Shares (Warrants). Each Warrant entitled the holder to subscribe and purchase one Common Share at an exercise price of \$1.48 (CAD \$1.9) for a period of 5 years, subject to certain acceleration terms.

On June 15, 2021, in connection with the listing of Real's common shares on the Nasdaq, Real delivered an Acceleration Notice to certain funds managed by Insight Partners providing for the acceleration of the expiry date to June 30, 2021, of



(formerly ADL Ventures Inc.) Notes to the Unaudited Interim Condensed Consolidated Financial Statements (In thousands of U.S. dollars)

an aggregate 17,286,842, previously issued Warrants. All Warrants held by Insight Partners were exercised into Common Shares for gross proceeds of \$26.6 million (CAD \$32.8 million) on June 28, 2021.

On August 3, 2021, the Insight Partners were issued an aggregate of 17,286,842 Common Shares in the exchange of the Insight Partners' Preferred Units in connection with the Forced Exchange Event.

## 7. RealtyCrunch Acquisition

On January 11, 2021, Real completed the acquisition of the business assets and intellectual property of RealtyCrunch Inc. (RealtyCrunch). The transaction was settled in cash for an aggregate purchase price of USD \$1.1 million plus 184,275 Common Share purchase warrants of Real. Each warrant is exercisable into one Common Share at a price of CAD \$1.36 for a period of four years. In connection with this acquisition, Real also granted 2,440,773 stock options ("Options"), which vest over a 4-year period. The Company has determined the acquisition meets the definition of business combinations within the scope of IFRS 3, Business Combination and has 12 months from the date of purchase to determine the purchase

## 7. RealtyCrunch Acquisition (cont'd)

price allocation among the assets purchased and any amounts attributable to goodwill. The expense related to the acquisition was \$38 and is recognized as depreciation expense.

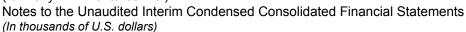
The following table summarizes the estimated provisional fair values of the acquired assets and assumed liabilities, with reference to the acquisition as of the acquisition date:

Intangible assets	1,165
Goodwill	<u>-                                      </u>
Total assets acquired	1,165

The estimated fair values of the tangible and intangible assets referring to acquisition which were made in 2021 are provisional and are based on information that was available as of the acquisition date to estimate the fair value of these amounts. The Company's management believes the information provides a reasonable basis for estimating the fair values of these amounts but is waiting for additional information necessary to finalize those fair values. Therefore, provisional measurements of fair value reflected are subject to change. The Company expects to finalize the tangible and intangible assets valuation and complete the acquisition accounting as soon as practicable but not later than the measurement period.

#### 8. Revenue







Three months ended September 30, Nine months ended September 30, 2020 2021 2021 Major service lines Commissions 38,613 3,915 70,799 9,382 185 38 Subscriptions 15 403 49 Other revenue 9 38,798 3,939 Total revenue 71,202 9,469 Timing of revenue recognition 9,382 Products transferred at a point in time 38,613 3,915 70,799 Services transferred over time 403 15 403 38 Revenue from contracts with customers 39,016 3,930 71,202 9,420 Other revenue (218)49 Total revenue 3,939 71,202 38,798 9,469

# 9. Expenses by nature

	Three months ended Sept	Three months ended September 30,		otem ber 30,
	2021	2020	2021	2020
Cost of sales	35,477	3,198	64,216	8,063
Operating Expenses				
Compensation expenses	702	291	6,659	667
Marketing expenses	1,675	88	3,060	449
Consultancy	813	444	2,286	896
Administrative expenses	877	263	1,905	675
Dues and subscriptions	123	25	<b>30</b> 8	47
Depreciation	44	10	130	59
Travel	65	14	113	26
Occupancy costs	44	10	49	21
Other	(1)	6	-	10
Total cost of sales, marketing expenses, administrative	39,819	4,349	78,726	10,913

## 10. Loss per share

# A. Basic and Diluted loss per share

	Three months ended S	eptember 30, Nine	months ended Ser	tember 30,
In thousands of shares	2021	2020	2021	2020
Issued ordinary shares at beginning of period	163,000	144,434	158,595	41,797
Effect of Qualifying Transaction	-	-	-	43,827
Effect of Warrant exercise	-	-	4,405	-
Effect of Private Placement	-	1,012	_	340
Effect of Conversion of Preferred Units	2,700	-	2,700	-
Effect of share options issued	-	-	-	-
Weighted-average number of ordinary shares				
at September 30,	165,700	145,446	165,700	85,964
Loss per share				
Basic and Diluted loss per share	(0.006)	(0.013)	(0.05)	(0.03)





11. Share-based payment arrangements

## A. Description of share-based payment arrangements

i. Stock option plan (equity-settled)

On January 20, 2016, the Company established a stock-option plan that entitles key management personnel and employees to purchase shares in the Company. Under the stock-option plan, holders of vested options are entitled to purchase shares based for the exercise price as determined at grant date.

The key terms and conditions related to the grants under these programs are as follows; all options are to be settled by physical delivery of shares.

# 11. Share-based payment arrangements (cont'd)

#### B. Measurement of fair values

	Number of		Contractual
Grant date	instruments	Vesting conditions	life of options
Balance Dec 31, 2020	13,813		
On January, 2021	2,441	25% immediately, 25% on first anniversay, then Quarterly Vesting	10 years
On January, 2021	165	25% on first anniversary, then quarterly vesting	10 years
On January, 2021	1,670	Quarterly Vesting	10 years
On March, 2021	241	25% on first anniversary, then quarterly vesting	10 years
On March, 2021	114	Quarterly Vesting	10 years
On May, 2021	191	4 years quarterly, 1 year cliff	10 years
On May, 2021	704	3 years quarterly	10 years
On Aug, 2021	113	25% on first anniversary, then quarterly vesting	10 years
On Aug, 2021	402	Quarterly Vesting	10 years
30-Sep-21	19,854		

The fair value of the stock-options has been measured using the Black-Scholes formula which was also used to determine the Company's share value. Service and non-market performance conditions attached to the arrangements were not considered in measuring fair value. The inputs used in the measurement of the fair values at the grant and measurement date were as follows:

	September 30,	December 31,	
	2021	2020	
Share price	\$ 1.86	\$ 0.92	
Exercise price	\$0.87 to \$1.97	\$0.10 to \$1.76	
Expected volatility (weighted-average)	156.0%	65.0% to 66.1%	
Expected life (weighted-average)	10 years	3 to 10 years	
Expected dividends	<b>-%</b>	-%	
Risk-free interest rate (based on government bonds)	1.98%	1.38%	





Expected volatility has been based on an evaluation of historical volatility of the company's share price.

## C. Reconciliation of outstanding stock-options

					Weighted-
		V	Veighted-average		average
	Number of		exercise	Number of	exercise
	options		price	options	price
	September 30,		September 30,	December 31,	December 31,
	2021		2021	2020	2020
Outstanding at beginning of period (year)	12,851	\$	0.70	5,791	\$ 0.13
Granted	6,041	\$	1.12	8,022	\$ 0.37
Exercised	(533)	\$	(0.31)	(962)	\$ (0.10)
Outstanding at end of period (year)	18,359	\$	0.81	12,851	\$ 1.08
Exerciseable at period (year)	8,967			3,103	

The stock-options outstanding as at September 30, 2021 had an average exercise price of \$0.44 (December 31, 2020: \$0.27) and a weighted-average contractual life of 10 years (December 31, 2020: 3.6 years).

11. Share-based payment arrangements (cont'd)

#### D. Restricted share unit plan

#### i. Restricted share unit plan

On September 21, 2020, the Company established a restricted share unit plan. Under the plan agents are eligible to receive restricted share units (RSU's) that vest as common shares of Real. The RSU's are earned in recognition of personal performance and ability to attract agents to Real. The expense recognized in relation to these awards for the nine months ended September 30, 2021 was \$532 and is recorded as a stock-based compensation expense on the unaudited interim consolidated statements of loss and comprehensive loss.

RSU's purchased in the agent stock purchase plan are based on a percentage of commission withheld to purchase stock. These RSUs are expensed in the period in which those awards are deemed to be earned with a corresponding increase in liability. All awards under this plan are subject to a 12-month holding period. The liability will be classified into equity after the 12-month holding period has passed. The company will grant an additional 25% of shares as a bonus after the 12-month holding period has passed. The bonus RSUs are expensed in the period the original award is deemed earned with a corresponding increase in stock-based compensation reserve.

RSU's awarded for personal performance and the ability to attract agents earned in recognition of personal performance conditions and are subject to a 3-year vesting period. The company recognizes this expense during the applicable vesting period based upon the best available estimate of the number of equity instruments expected to vest with a corresponding increase in stock-based compensation reserve.

On May 20, 2021 the Company began transacting under the NCIB purchase up to 7,170,192 of its common shares (Shares) representing approximately 5% of the total 143,403,790 Shares of the Company's issued and outstanding as at April 30, 2021. Purchases will be made at prevailing market prices commencing on or about May 20, 2021 and ending on the earlier of: (i) one year from such commencement; or (ii) the date on which the Company has purchased the maximum number of Shares to be under the NCIB. The purpose of the purchase of common shares under the NCIB is to enable the



(formerly ADL Ventures Inc.) Notes to the Unaudited Interim Condensed Consolidated Financial Statements (In thousands of U.S. dollars)

Company to acquire shares to satisfy the RSU Plan. During the nine months ended September 30, 2021, there were 1,845,000 shares purchased.

Real has appointed CWB Trust Services as the Trustee for the purposes of arranging for the acquisition of the Shares and to hold the shares in trust for the purposes of the RSU Plan as well as deal with other administration matters. Through the trustee, RBC Capital Markets (RBCCM) has been engaged to undertake purchases under the NCIB for the purposes of the RSU Plan. RBCCM is required to comply with the TSXV NCIB rules in respect of the purchases of Shares as the Trustee is considered to be a non-independent trustee by the TSXV for the purposes of the NCIB rules.





#### 12. Trade receivables

	September 30,	December 31,
	2021	2020
Trade receivables	275	117
Total trade receivables	275	117

Information about the Company's exposure to credit and market risks, and impairment losses for trade receivables is included in Note 19(ii).

#### 13. Cash

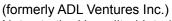
	September 30,	December 31,
	2021	2020
Bank balances	36,077	21,226
Total Cash	36,077	21,226

#### 14. Investment securities available for sale at fair value

Description	Cost	Bond Purchases	Gross Unrealized Gains	Gross Unrealized Losses	Estimated Fair Value September 30, 2021
Cash Investments	361		1	(3)	359
U.S. Government Bonds	4,732	26	32	(81)	4,709
Municipal bonds	2,897	62	11	(41)	2,929
Alternative Strategies	900		2	(6)	896
Short Term Investments	8,890	88	46	(131)	8,893

Investment securities are recorded at fair value. The company's investment securities portfolio consists primarily of cash investments, debt securities issued by U.S government agencies, local municipalities and certain corporate entities.

The fair value of investment securities is impacted by interest rates, credit spreads, market volatility, and liquidity conditions. Net unrealized gains and losses in the portfolio are included in Finance (income) Costs. An unrealized loss exists when the current fair value of an individual security is less than the amortized cost basis.



Notes to the Unaudited Interim Condensed Consolidated Financial Statements (In thousands of U.S. dollars)



## 15. Property and equipment, intangible assets and right-of-use assets

# Reconciliation of carrying amount

	Intangible	Right-of-use	Computer	Furniture and	
	assets	assets	equipment	equipment	Total
Cost					
Balance at December 31, 2020	-	502	33	69	604
Additions	1,165	-	65	-	1,230
Balance at September 30, 2021	1,165	502	98	69	1,834
Accumulated depreciation					
Balance at December 31, 2020		309	24	64	397
Depreciation	58	63	8	-	129
Balance at September 30, 2021	58	372	32	64	526
Carrying amounts					
At December 31, 2020	-	193	9	5	207
At September 30, 2021	1,107	130	66	5	1,308

## 16. Capital and reserves

## A. Share capital and share premium

All ordinary shares rank equally with regards to the Company's residual assets. Preference shareholders participate only to the extent of the face value of the shares.

		Share Premium		Non-controlling interests		Non-redeemable preference shares	
		September 30,	December 31,	September 30,	December 31,	September 30,	December 31,
	Note	2021	2020	2021	2020	2021	2020
In issue at beginning of period (year)		21,668	1,265	14,818	-	-	11,750
Issued for cash		26,475	-	-	-	-	-
Conversion	5	14,818	11,750	(14,818)	-	-	(11,750)
Private placement	5	-	1,588	-	-	-	-
ADL shares	5	-	730	-	-	-	-
Conversion of convertible debt	5	-	250	-	-	-	-
Exercise of stock options	5	47	2	-	-	-	-
Acquisitions of Common Shares for restricted share un	it plan (RSU)	(3,772)	-	-	-	-	-
Private placement	16	_	500	-	-	-	-
Warrants issued via Pipe transaction	6	_	5,583	-	-	-	-
Shares issued via Pipe transaction	6	-	-	_	14,818	_	-
In issue at end of period (year) – fully paid		59,236	21,668	-	14,818	-	-
Authorized (thousands of shares)		Unlimited	123,000	Unlimited	123,000	66,000	66,000

## i. Preferred shares



(formerly ADL Ventures Inc.) Notes to the Unaudited Interim Condensed Consolidated Financial Statements (In thousands of U.S. dollars)

During 2019, the Company completed a private placement of 7,144 series A preferred shares at a price of \$0.14. The aggregate fair value of preferred shares issued were \$1,000.

#### 16. Capital and reserves (cont'd)

During 2020, the Company completed the Qualifying Transaction (Note 5) whereby the 68,460 series A preferred shares were converted into common shares.

#### ii. Non- controlling interests

During 2020, the Company completed the Pipe Transaction whereby 17,286,842 preferred units at a price of \$1.19 (CAD \$1.52) per Preferred Unit were issued along with Warrants. The Preferred Units may be exchanged into common shares on a one-for-one basis. In connection with the Pipe Transaction, the Company also issued 17,286,842 warrants, each exercisable into one common share at a price of \$1.48 (CAD \$1.9). On June 28, 2021 all Warrants were exercised for an aggregate gross price of \$26.6 million (CAD \$32.8 million). On August 3, 2021, all preferred shares were exchanged into common shares.

#### iii. Private Placement

During 2020, Real raised an aggregate amount of \$500 (\$665 CAD less customary expenses) by way of a non-brokered private placement of 1,900 common shares at a price of \$0.27 (\$0.35 CAD) per common share. The common shares issued in the non-brokered private placement will be subject to a four-month hold period and a six-month contractual lock-up.

## 17. Capital management

Real defines capital as its equity. The Company's capital management framework is designed to maintain a level of capital that funds the operations and business strategies and builds long-term shareholder value.

The Company's objective is to manage its capital structure in such a way as to diversify its funding sources, while minimizing its funding costs and risks The Company sets the amount of capital in proportion to the risk and adjusts considering changes in economic conditions and the characteristic risk of underlying assets. To maintain or adjust the capital structure, the Company may repurchase shares, return capital to shareholders, issue new shares or sell assets to reduce debt.

Real's objective is met by retaining adequate liquidity to provide the possibility that cash flows from its assets will not be sufficient to meet operational, investing and financing requirements. There have been no changes to the Company's capital management policies during the periods ended September 30, 2021 and 2020.

#### 18. Lease liabilities



(formerly ADL Ventures Inc.)
Notes to the Unaudited Interim Condensed Consolidated Financial Statements (In thousands of U.S. dollars)

	September 30, 2021	December 31, 2020
Maturity analysis – contractual undiscounted cash flows		
Less than one year	89	90
One year to five years	71	181
Total undiscounted lease liabilities	160	271
Lease liabilities included in the balance sheet	153	215
Current	82	85
Non-current	71	130



(formerly ADL Ventures Inc.) Notes to the Unaudited Interim Condensed Consolidated Financial Statements (In thousands of U.S. dollars)

## 19. Financial instruments – Fair values and risk management

The Company has exposure to the following risks arising from financial instruments:

- credit risk (see (ii));
- liquidity risk (see (iii));
- market risk (see (iv)). And
- investment risk (see (v)).

#### i. Risk management framework

The Company's activity exposes it to a variety of financial risks, including credit risk, liquidity risk, market risk and investment risk. These financial risks are managed by the Company under policies to be set forth for approval by the Board of Directors. The principal financial risks are actively managed by the Company's finance department, within the policies and guidelines.

On an ongoing basis, the finance department actively monitors the market conditions, with a view of minimizing exposure of the Company to changing market factors, while at the same time limiting the funding costs of the Company.

The Company's audit committee oversees how management monitors compliance with the Company's risk management policies and procedures and reviews the adequacy of the risk management framework in relation to the risks faced by the Company.

#### ii. Credit risk

Credit risk is the risk of financial loss to the Company if a customer or counterparty to a financial instrument fails to meet its contractual obligations and arises principally from the Company's receivables from customers. The receivables are processed through an intermediary trustee, as part of the structure of every deal, which ensures collection on the close of a successful transaction. In order to mitigate the residual risk, the Company contracts exclusively with reputable and credit-worthy partners.

The carrying amount of financial assets and contract assets represents the maximum credit exposure.

## Trade receivables and contract assets

The Company's exposure to credit risk is influenced mainly by the individual characteristics of each customer. However, management also considers other factors may influence the credit risk of the customer base, including the default risk associated with the industry and the country in which the customers operate.

## Trade receivables and contract assets (cont'd)

The Company does not require collateral in respect to trade and other receivables. The Company does not have trade receivable and contract assets for which no loss allowance is recognized because of collateral.



(formerly ADL Ventures Inc.)
Notes to the Unaudited Interim Condensed Consolidated Financial Statements (In thousands of U.S. dollars)

As at September 30, 2021, the exposure to credit risk for trade receivables and contract asset by geographic region was as follows.



(formerly ADL Ventures Inc.) Notes to the Unaudited Interim Condensed Consolidated Financial Statements (In thousands of U.S. dollars)

## 19. Financial instruments – Fair values and risk management (cont'd)

	September 30,	December 31,
	2021	2020
US	275	117
Other regions	_	-
Trade receivables	275	117

The Company uses an allowance matrix to measure the ECLs of trade receivables from individual customers, which comprise a very large number of small balances.

#### iii. Liquidity risk

Loss rates are calculated using a 'roll rate' method based on the probability of a receivable progressing through successive stages of delinquency to write-off. Roll rates are calculated separately for exposures in different segments based on the following common credit risk characteristics – geographic region, credit information about the customer and the type of home purchased.

Loss rates are based on actual credit loss experience. These rates are multiplied by scalar factors to reflect differences between economic conditions during the period over which the historical data has been collected, compared to current conditions of the Company's view of economic conditions over the expected lives of the receivables.

Liquidity risk is the risk that the Company will encounter difficulty in meeting the obligations associated with its financial liabilities that are settled by delivering cash or another financial asset. The Company's approach to maintaining liquidity is to ensure, as far as possible, that it will have sufficient cash and cash equivalents and other liquid assets to meet its liabilities when they are due, under both normal and stressed conditions, without incurring unacceptable losses or risking damage to the Company's reputation.

#### iv. Market risk

Market risk is the risk that changes in market prices – e.g. foreign exchange rates, interest rates and equity prices – will affect the Company's income or the value of its holdings of financial instruments. The objective of market risk management is to manage and control market risk exposures within acceptable parameters, while optimizing the return.

#### Currency risk

The Company is exposed to transactional foreign currency risk to the extent there is a mismatch between currencies in which purchases and receivables are denominated and the respective functional currencies of the Company. The currencies in which transactions are primarily denominated are US dollars and Israeli shekel.

#### Exposure to currency risk

## Sensitivity analysis

A reasonably possible strengthening (weakening) of the US dollar or Israeli shekel against all other currencies in which the Company operates as at September 30, 2021 would have affected the measurement of financial instruments denominated in a foreign currency and affected equity and profit or loss by the amounts shown below. This analysis



(formerly ADL Ventures Inc.) Notes to the Unaudited Interim Condensed Consolidated Financial Statements (In thousands of U.S. dollars)

assumes that all other variables, in particular interest rates, remain constant and ignores any impact of forecast sales and purchases.

## 19. Financial instruments – Fair values and risk management (cont'd)

	Average rate		Period-e	nd spot rate
	Strengthening	Weakening	Strengthening	Weakening
September 30, 2021				
ILS (- 5% movement)	18	(18)	18	(18)
December 31, 2020 ILS (- 5% movement)	209	(209)	199	(199)

## Foreign Currency Risk Management

The Group undertakes transactions denominated in foreign currencies; consequently, exposures to exchange rate fluctuations arise. Exchange rate exposures are managed within approved policy parameters utilizing forward foreign exchange contracts.

The carrying amounts of the Group's foreign currency denominated monetary assets and monetary liabilities at the reporting date are as follows.

	Lial	Liabilities		ets
	September 30, 2021	December 31, 2020	September 30, 2021	December 31, 2020
ILS	(63)	(103)	527	863
CAD	(1,651)	(54)	703	300
Total Exposure	(1,714)	(157)	1,230	1,163

#### v. Investment risk

The Company invested funds from the PIPE transaction into a managed investment portfolio, exposing it to risk of losses based on market fluctuations. Securities are purchased on behalf of the Company and are actively managed through multiple investment accounts. Funds apportioned for investment are allocated accordingly to the investment guidelines set forth by Management. Investments are made in U.S. currency.

The Company follows a conservative investment approach with limited risk for investment activities and has allocated the funds in Level 1 assets to reduce market risk exposure.

Information about the Company's investment activity is included in Note 14.



(formerly ADL Ventures Inc.)
Notes to the Unaudited Interim Condensed Consolidated Financial Statements (In thousands of U.S. dollars)



(formerly ADL Ventures Inc.) Notes to the Unaudited Interim Condensed Consolidated Financial Statements (In thousands of U.S. dollars)

## 20. Commitments and contingencies

The Company may have various other contractual obligations in the normal course of operations. The Company is not contingently liable with respect to litigation, claims and environmental matters, including those that could result in mandatory damages or other relief. Any expected settlement of claims in excess of amounts recorded will be charged to profit or loss as and when such determination is made.

#### 21. Related parties

The Company's key management personnel are comprised of the CEO, the CFO, the Chief Product Officer, the Chief Strategy Officer, and other members of the executive team. Executive officers participate in the Company's stock option program (see Note 11(A)(i)). Directors or Officers of the Company control 21.84% of the voting shares of the Company. Key management personnel compensation for the period consistent of the following:

For the period ended	September 30, 2021	September 30, 2020
Salaries and benefits	816	488
Short-term employee benefits	-	6
Consultancy	180	44
Stock-based compensation	2,571	336
Compensation expenses related to Management	3,567	874